# **DT168**

## **Getting Started Guide**

The DT168 is a portable, rugged Dante I/O unit. It can be used to complement Allen & Heath digital mixing systems on a Dante network. It provides 16 remote controlled mic/line preamps and 8 XLR line outputs. It connects to the Dante network over a single Cat5e cable, or two cables for redundancy.

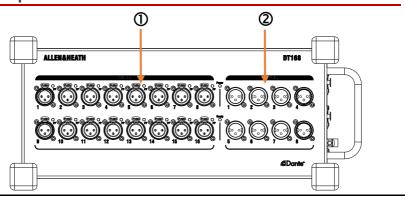
The DT168 can be operated horizontally with the connectors facing upward or sideward, or vertically to save space on stage. It can also be mounted in a 19" rack or flight case using the optional **AB1608-RK19** kit. A hard-wearing padded polyester carry case is also available, A&H part number **AP9932**.

#### Software and firmware

Visit the Audinate website to learn more about Dante, and download Dante Controller to route audio and configure devices on a Dante network: https://www.audinate.com/

- ① Preamp control of the DT168 by an SQ mixer requires SQ firmware V1.4 or higher and SQ Dante card firmware V1.0.5+.
- ① Preamp control of the DT168 by a dLive mixer requires dLive firmware V1.8 or higher and a dLive M-DL-Dante 64x64 or 128x128 card. Use of the iLive/GLD M-Dante card is not supported.
- ① Check <u>www.allen-heath.com</u> for the latest DT168 firmware and instructions on how to update it.

### Front panel



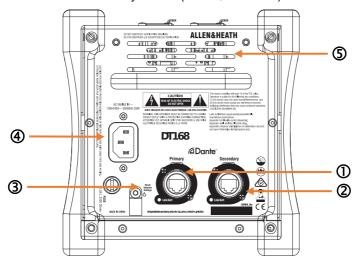
① Input sockets Balanced XLR mic/line inputs with +48V Phantom Power indicator. The preamps are built into the DT168 and their Gain, Pad and +48V are controlled from the network.

The +48V indicator detects voltage at the socket whether supplied by the DT168 or received from an external source.

**Output sockets** Balanced XLR outputs operating at nominal +4dBu level.

#### Side panel


- **Dante Primary** EtherCon port for connection to the Dante network. The cable carries the audio signals as well as preamp control data.
- **Dante Secondary** Can be set to Redundant mode or to Switched mode for connection to multiple devices, for example two mixing consoles. Set the port mode in Dante Controller.
- 3 Reset Network settings Hold down the recessed switch for 10 seconds to reset the network settings for the DT168. This will delete any static IP address and revert to factory default (DHCP / zero-conf).



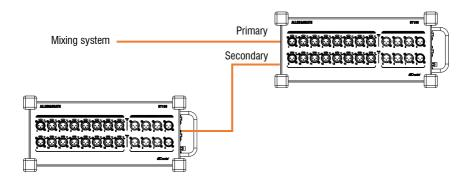
**Mains power input** IEC connector and fuse for the built-in universal voltage PSU. This accepts voltages from 100 to 240V AC 50/60Hz. Secure the cable to the plastic P-clip using a T20 screwdriver.

**⑤ Vents** Ensure good ventilation at the sides and back of the unit. Avoid obstruction of vents while operating. Avoid dirt or liquid ingress.

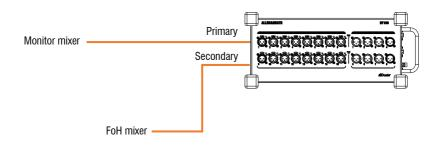
#### Connection



Redundant mode



Switched mode (daisy chain example)



Switched mode (digital split example)

#### Setting clock and patching signals

Use Dante Controller's Routing tab to patch signals between Dante devices. When a valid DT168 socket is routed to a dLive / SQ Dante card, and patched to an Input channel, the dLive / SQ will present preamp gain, +48V and Pad controls for the socket.

Use Dante Controller's Clock Status tab to select the Dante network leader. The DT168 should always be a clock follower on the Dante network, with the mixer typically set to "Preferred Leader" and "Enable Sync To External".

#### **Specification**

Mic/Line XLR Inputs Balanced XLR, +48V phantom power

Mic/Line Preamp Fully recallable Input Sensitivity -60 to +15dBu

Analogue Gain +5 to +60dB, 1dB steps
Pad -20dB Active PAD
Maximum Input Level +30dBu (PAD in)

Input Impedance  $>4k\Omega$  (Pad out),  $>10k\Omega$  (Pad in)

Mic EIN -127 dB with  $150 \Omega$  source

Analogue XLR Outputs Balanced, Relay protected

Output Impedance  $<75\Omega$ 

Nominal Output +4dBu = 0dB meter reading

Maximum Output Level +22dBu

Residual Output Noise -92dBu (muted, 20-20kHz)

**Dante** Switched or Redundant mode, 48kHz/96kHz

**Power and Temperature** 

Mains Voltage Operating Range 100-240V AC, 50/60Hz

Mains Power Consumption 40W max

Operating Temperature Range 0°C to 40°C (32°F to 104°F)

Dimensions and Weight Width x Depth x Height x Weight
DT168 410 x 190 x 185 mm x 4.6kg

410 x 190 x 185 mm x 4.6kg (16.1" x 7.5" x 7.3" x 10.1lbs)

Read the Safety Instructions Sheet included with the product and the information printed on the panel before operating.

A limited one year manufacturer's warranty applies to this product, the conditions of which can be found at: <a href="https://www.allen-heath.com/legal">www.allen-heath.com/legal</a>

By using this Allen & Heath product and the software within it you agree to be bound by the terms of the relevant End User Licence Agreement (EULA), a copy of which can be found at: www.allen-heath.com/legal

Register your product with Allen & Heath online at: http://www.allen-heath.com/support/register-product/

Check the Allen & Heath website for the latest documentation and software updates.



Copyright © 2022 Allen & Heath. All rights reserved